

RANKED 32ND OUT OF 32 OEMS RANKED 14TH OUT OF 14 LUXURY BRANDS 1.60

Monthly Review Volume: 25% of score

15% of score

Lifetime Review Volume:

Star Rating:

30% of score

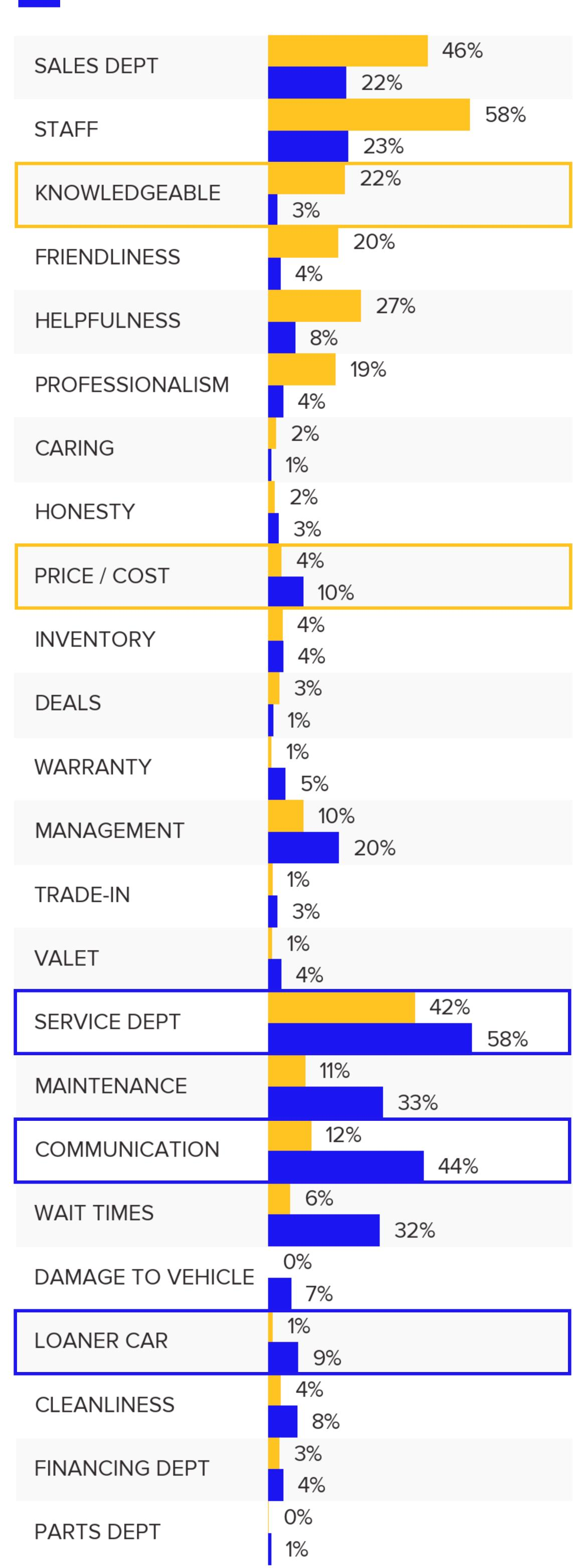
55%

Response Rate: 30% of score

TOPIC COMPARISON TABLE

The chart below displays the most common topics discussed in reviews, and how often these topics come up in positive and negative reviews for this brand

POSITIVE REVIEWS **NEGATIVE REVIEWS**



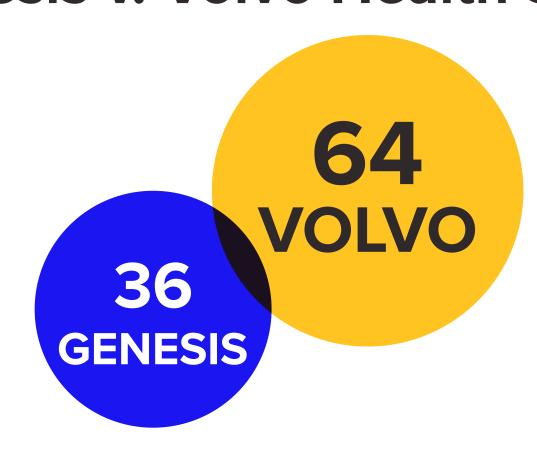
STRENGTHS

KNOWLEDGE mentioned in 21.93% of positive reviews, 17.2% above benchmark

PRICE mentioned in 9.66% of negative reviews, 53.27% below benchmark

RIVALRY

Genesis v. Volvo Health Scores



Genesis monthly review volume: 1.6% Volvo monthly review volume: 7%

COMMUNICATION negative mentions

Genesis: **43.5**% Volvo: **36.65**% Benchmark: **37.37%**

WEAKNESSES

SERVICE DEPT mentioned in 58.13% of negative reviews, 31.5% above benchmark

COMMUNICATION mentioned in 43.5% of negative reviews, 16.16% above benchmark

LOANER CARS mentioned in 8.59% of negative reviews, 207.23% above benchmark

MODEL REPUTATIONS

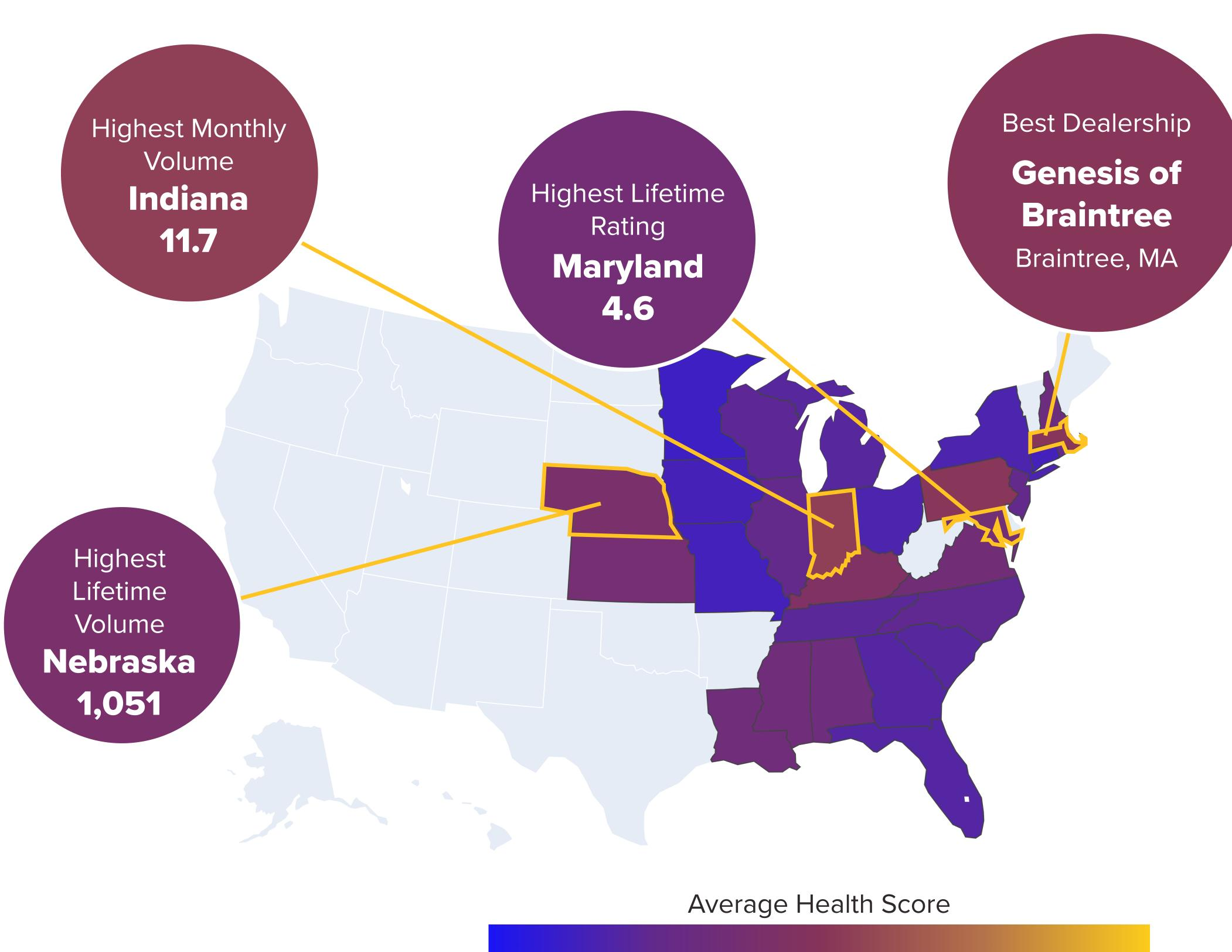
Genesis GV70

4.1 Average Rating

Rank 29/31 rated model of the topselling models list

REGIONAL STANDOUTS

The map below displays average health score by state for this brand



20