

RANKED 8TH OUT OF 32 OEMS RANKED 5TH OUT OF 18 NON-LUXURY BRANDS

 HEALTH SCORE
 80/100

 100
 100

 15.00
 1020

 Monthly Review Volume:
 1020

 Star Rating:
 30% of score

 30% of score
 30% of score

TOPIC COMPARISON TABLE

The chart below displays the most common topics discussed in reviews, and how often these topics come up in positive and negative reviews for this brand

POSITIVE REVIEWS NEGATIVE REVIEWS

STRENGTHS

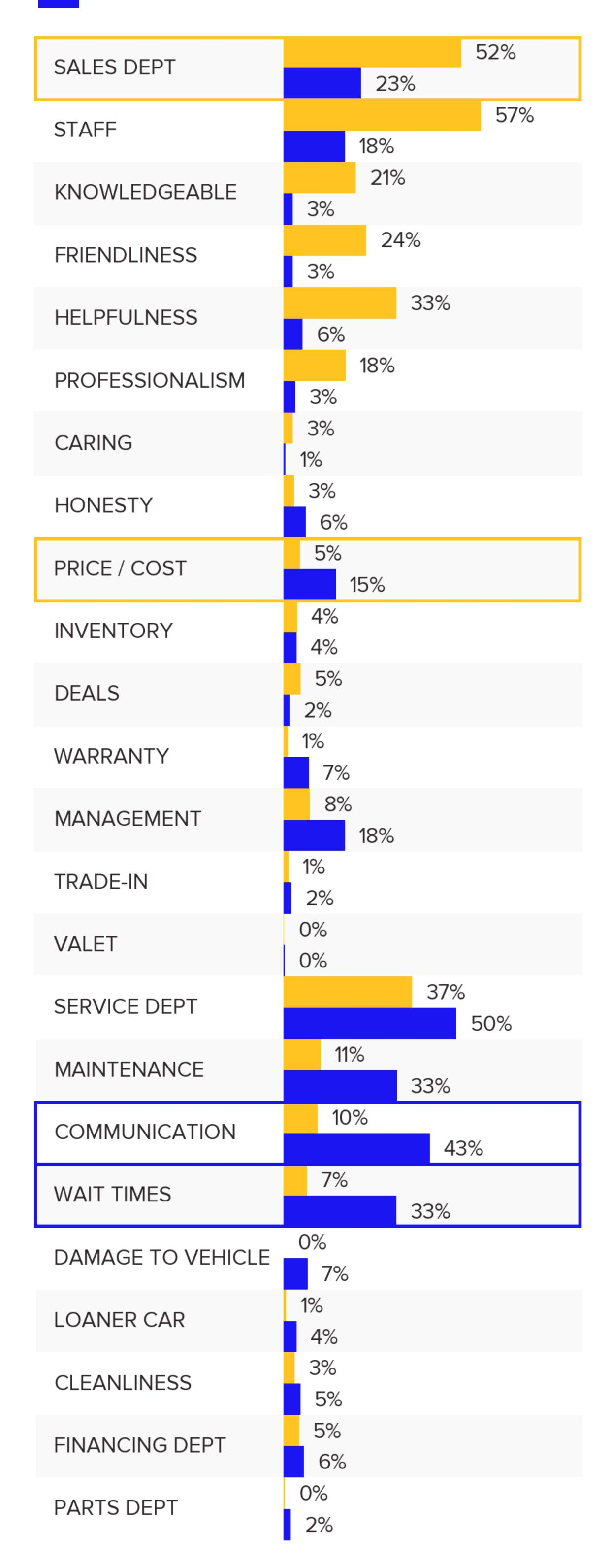
Monthly review volume of 15

SALES DEPT is mentioned in 52.65% of positive reviews, 16.42% above

15% of score

WEAKNESSES

COMMUNICATION is mentioned in 42.21% of negative reviews, 12.96% above benchmark




benchmark

PRICE / COST is mentioned in 15.78% of negative reviews, 23.66% below benchmark

<u>RIVALRY</u>

Hyundai v. Kia Health Scores



Kia monthly review volume: **17.36** Hyundai monthly review volume: **15**

In negative reviews mentioning PRICE /

WAIT TIMES is mentioned in 31.74% of negative reviews, 23.57% above benchmark

MODEL REPUTATIONS

Hyundai Tucson

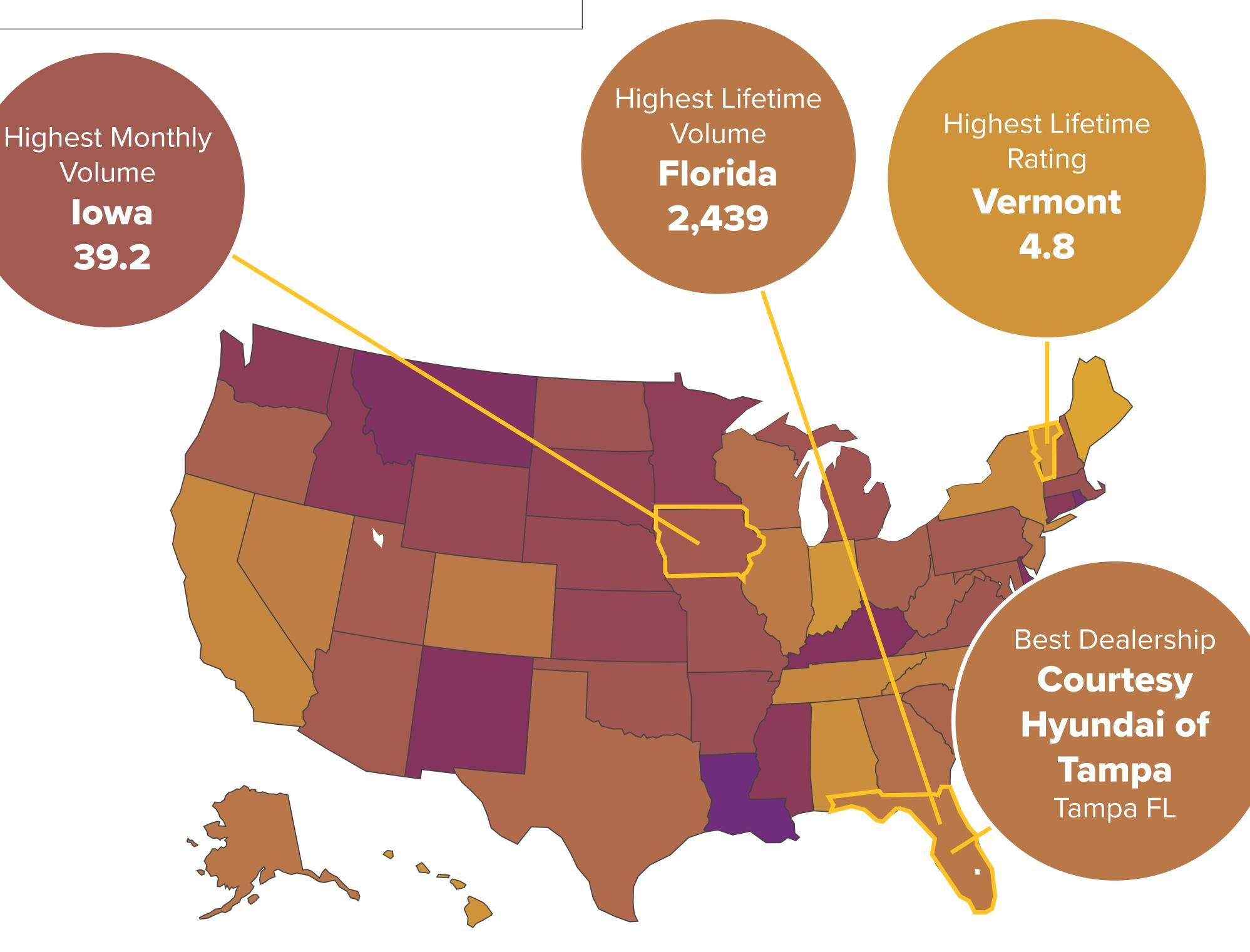
4.5 Average Rating

Rank 17/31 rated model of the top-selling models list

REGIONAL STANDOUTS

The map below displays average health score by state for this brand

COST, Hyundai is **23.66%** below benchmark while Kia is only **1.93%** below benchmark.



Average Health Score

0 10 20 30 40 50 60 70 80 90 100

20