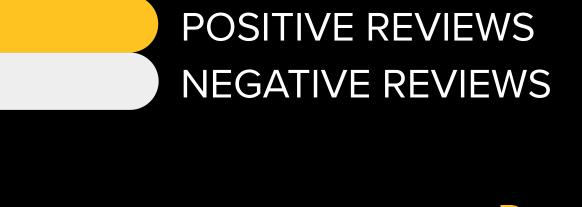


TOPIC COMPARISON TABLE

Percentage of reviews impacted by each topic being mentioned.

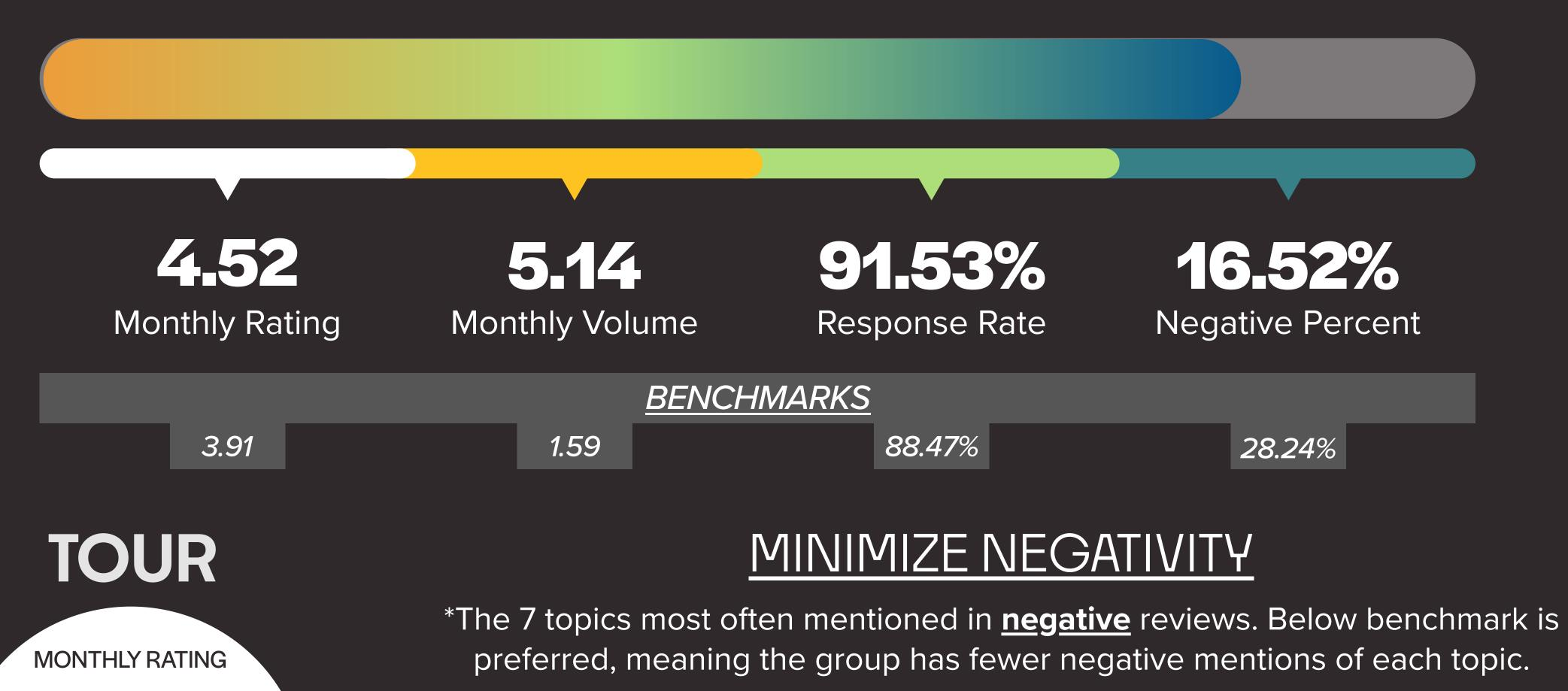


LEASING PROCESS

BILLING / FEES

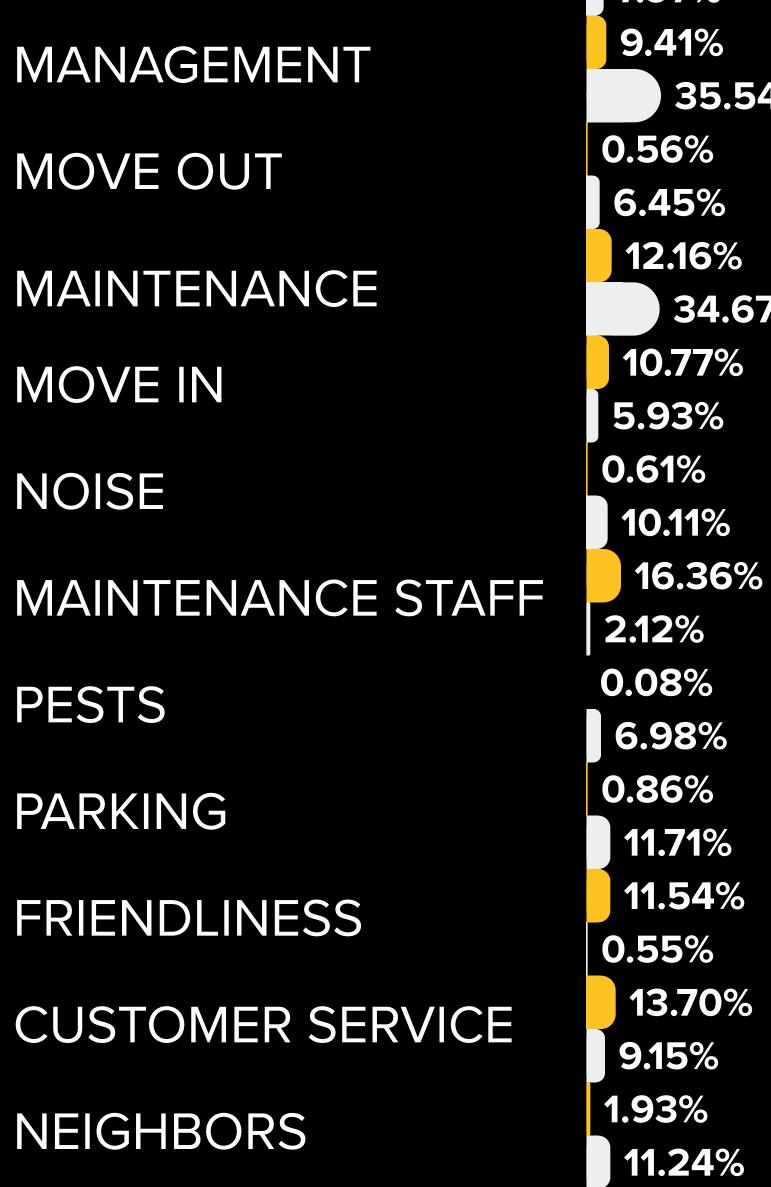
11.49% 7.21% 0.07% 7.97%

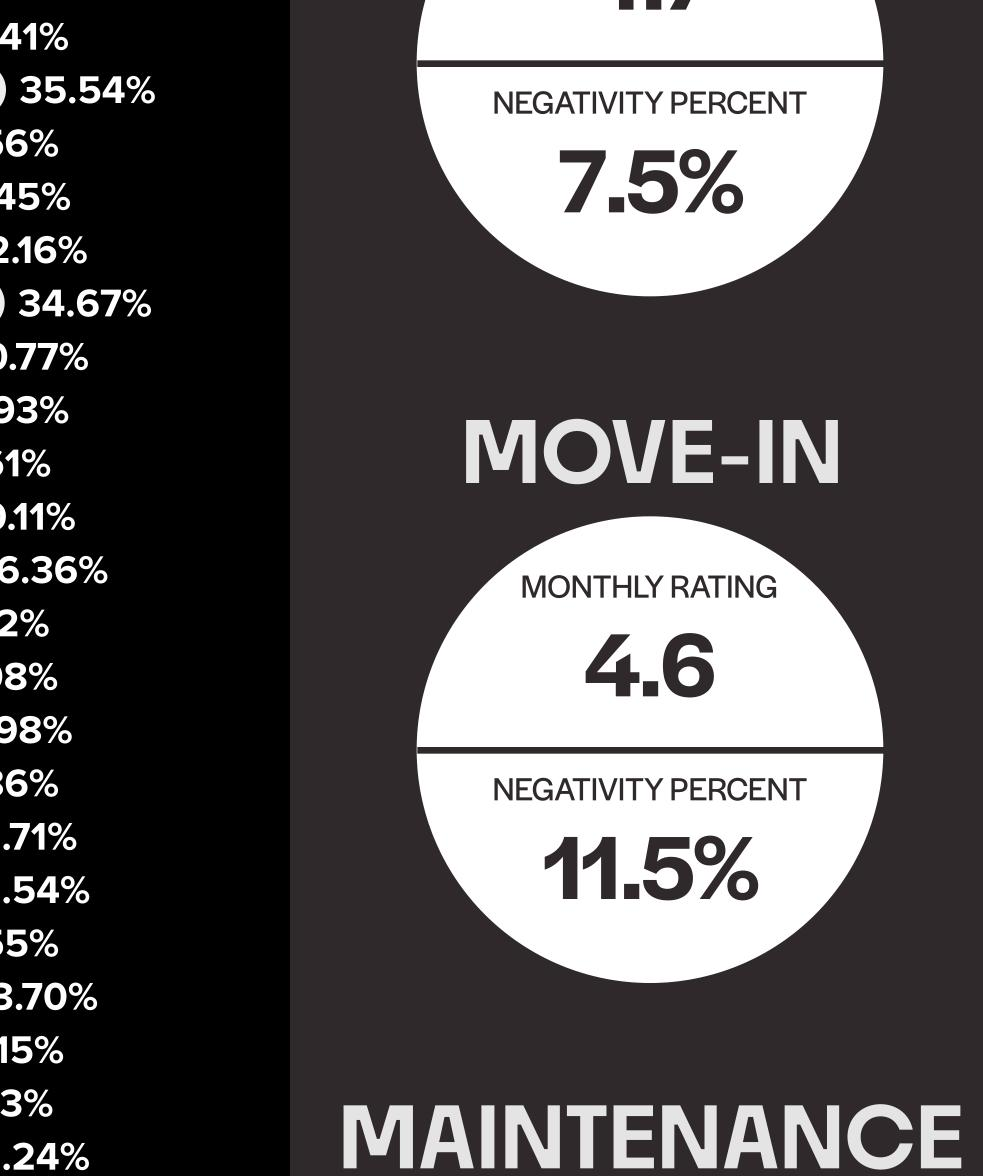
HEALTH SCORE: 83.41%



-0.66% below benchmark









MAINTENANCE MANAGEMENT +23.3% above benchmark COMMUNICATION -15.4% below benchmark STAFF SAFETY/SECURITY **BILLING/FEES** PARKING

-18.8% below benchmark

-3.4% below benchmark

-29% below benchmark

+7% above benchmark

MAXIMIZE POSITIVITY

*The 7 topics most often mentioned in **positive** reviews. Above benchmark is preferred, meaning the group has more positive mentions of each topic.

STAFF

LOCATION -1.3% below benchmark MAINTENANCE STAFF +18.1% above benchmark MAINTENANCE -11.4% below benchmark +0.6% above benchmark AMENITIES HELPFULNESS +54.1% above benchmark AESTHETICS -27.6% below benchmark

-31% below benchmark



PRICING

HELPFULNESS

STAFF

COMMUNITY

TOUR

PROFESSIONALISM

PROPERTY MANAGER

AMBIANCE

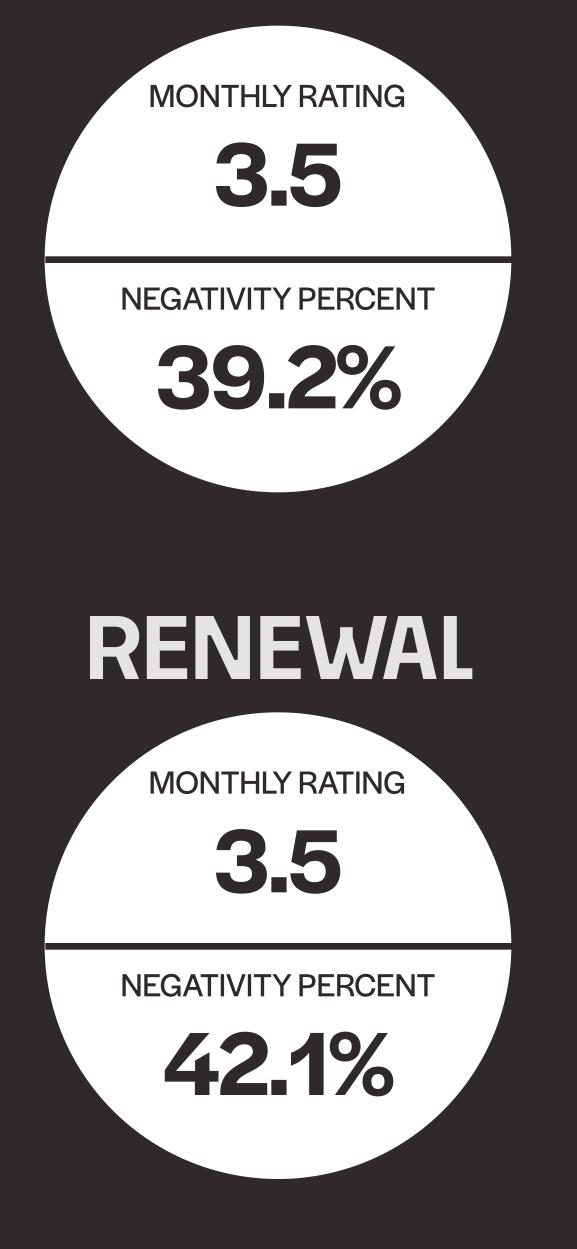
COMMUNICATION

AMENITIES

SAFETY / SECURITY

LOCATION

0.81% 10.37% 18.53% 0.57% 46.79% 16.59% 9.79% 1.75% 7.30% 2.19% 5.55% 2.01% 3.28% 1.67% 1.13% 0.21% 3.98% 19.07% 13.38% 9.38% 1.98% 14.97% 13.96%



MOVE-OUT

MONTHLY RATING

TOP 5 TOPICS ABOVE BENCHMARK

These are your standout topics. Of the 49 topics Widewail studied, your group outperforms industry benchmarks in these topics by a significant margin.



Mentioned in 4.3% of positive reviews

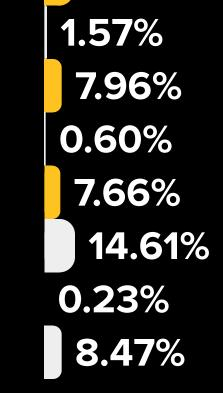
+220.2% above the industry benchmark


UNIT Mentioned in 5.3% +109% above the industry benchmark

AESTHETICS

CLEANLINESS

RENT





CONDITION

of positive reviews

CUSTOMER SERVICE

Mentioned in 13.7% of positive reviews

+58.9% above the industry benchmark

Mentioned in 18.5% of positive reviews

+54.1% above the industry benchmark

FRIENDLINESS

HELPFULNESS

Mentioned in 11.5% of positive reviews

+37.3% above the industry benchmark

